	CLASS 2C	21 ST – 25 TH	SEPTEMBER	
	English		Maths	
	Read the story Sid the Snail. (PCM 1) Identify all the words with the long a phoneme and under	r line these words.	se are the objectives for our unit of work on Place Value.	
Monday	Remember a, ai, ay, a-e, ea, aigh, eigh all make the		unt in steps of 2, 3, and 5 from 0, and in tens from any number	
21 st	Sort these words and write them into the correct spelling	ramily on the grid. (PCM 2)	cognise the place value of each digit in a two-digit number	
September	CHALLENGE – Record 5 more words for the 'ai' 'ay' and		ntify, represent and estimate numbers using different representations, including the number line	
	OTALLENGE - Necord 5 more words for the array and	Con	mpare and order numbers from 0 up to 100	
	Complete - SPAG - MAT 1	Rea	ad and write numbers to at least 100 in numerals and in words	
	The Split digraph a-e Look at the pictures on PCM 4. Identify each a-e word.	Use	e place value and number facts to solve problems.	
	Read the words in the middle of the page and match the			
	Santanca Writing DCM 2		ngs to practise. • children need practise daily counting in 2's, 3's, 5's and 10's from any given	
Tuesday 22 nd	Sentence Writing PCM 3 Say the words out loud, then practise segmenting the words into phonemes before recalling the corresponding graphemes to spell each word. After you have spelt the words have a go to use these words in sentences. Be sure to form your letters correctly, make sure there are clear finger spaces between your words and your ascenders and descenders are clearly defined.		nber.	
September			Year 2 children need to learn how to read and write numbers up to 100 in both numerals and in words.	
	After you have finished a sentence for each picture make sure each sentence starts with a capital letter and ends with a full stop. Complete - SPAG - MAT 2		IDEAS – Say a 2-digit number for your child to write. Can they write the same number in words? Practise spelling the words for all numbers from 0-100.	
Wednesday 23 rd September	Reading Comprehension Read the text carefully and answer the questions about t To Babysit.'		PCM – Reading and writing numbers to 20 PCM – reading and writing numbers to 100.	
September	Complete - SPAG - MAT 3 SENTENCE SPINNERS	Yea	or 2 children need to be able to look at a number and identify the value of	
Thursday	PCM – SENTENCE SPINNERS		each digit in a 2 digit number.	
24 th	Have fun creating your own sentences using the Sentence	ce Spinners.	AS – Say "I'm thinking of a number, my number has 4 ones and 5 tens"	
September	Write the sentences you create. Complete - SPAG - MAT 4		w my number in symbols using tens and ones. Now write the number I'm	
	SPELLINGS Continue to look at those lists of spellings we Phase 3, Phase 4 and Phase 5 words.		king of. Repeat for lots of different 2-digit numbers. PCM – Place value – challenge cards	
Friday 25 th	Continue to learn how to spell these words correctly. Be sure you can also spell the Year 1 and Year 2 commo	on exception words. Especially		
September	focus on the words with the long a phoneme. These include they, day, made, make, break, steak, away, take, say, says, today, and great. Complete - SPAG - MAT 5		MPLETE – PCM – Number, place Value Work Book Year 2	
READING	MATHLETICS	EXERCISE	P.E.	
			Practise throwing and catching a tennis ball – How many can you catch in 1 minute? Practise your double footed jump – How far can you jump from 2 feet start to a 2 feet land?	

ai Sound Family Phoneme Spotter Story

Sid the Snail

Sid was fed up with being just a snail and decided he wanted to try something new. One day during the month of May he decided to become a weather reporter. He crawled outside leaving a slimy trail behind him. At first it was warm and sunny and he liked being outdoors, but soon the grey clouds came and it began to rain. Just then it started to hail and Sid had to quickly hide inside his shell, where he felt safe. He didn't want to be a weather reporter anymore!

The next day Sid decided he would like to become a postman and deliver people's mail. "I can do this," he thought to himself, it looked easy. He set off carrying a bag full of letters and cards, he slithered along paths and pavements, he even avoided falling down all of the drains. Even though he was slow he was really enjoying himself, reading names and addresses on the front of letters and cards, but suddenly he crawled over a nail which was lying on the ground and was left in a lot of pain. Sid decided he didn't want to be a postman again! What a shame!

Next he decided to become a sailor and made his way down to the bay. He found a pale green boat and climbed inside. When he was out at sea he saw an enormous

whale who created a gigantic wave with one almighty great swish of his tail. Sid was covered in water when the wave splashed over his boat. "Time to go," thought Sid.

So Sid went home and decided although he'd had a busy time, he would be most happy just being a garden snail.







ai Sound Family Phoneme Spotter Story - Answers

Sid the Snail

Sid was fed up with being just a **snail** and decided he wanted to try something new. One **day** during the month of **May** he decided to become a weather reporter. He crawled outside leaving a slimy **trail** behind him. At first it was warm and sunny and he liked being outdoors, but soon the **grey** clouds **came** and it began to **rain**. Just then it started to **hail** and Sid had to quickly hide inside his shell, where he felt **safe**. He didn't want to be a weather reporter anymore!

The next day Sid decided he would like to become a postman and deliver people's mail. "I can do this," he thought to himself, it looked easy. He set off carrying a bag full of letters and cards, he slithered along paths and pavements, he even avoided falling down all of the drains. Even though he was slow he was really enjoying himself, reading names and addresses on the front of letters and cards, but suddenly he crawled over a nail which was lying on the ground and was left in a lot of pain. Sid decided he didn't want to be a postman again! What a shame!

Next he decided to become a **sailor** and **made** his **way** down to the **bay**. He found a **pale** green boat and climbed inside. When he was out at sea he saw an enormous

whale who created a gigantic wave with one almighty great swish of his tail. Sid was covered in water when the wave splashed over his boat. "Time to go," thought Sid.


So Sid went home and decided although he'd had a busy time, he would be most happy just being a garden **snail**.







Year 2 Maths Number and Place Value Workbook





Page 1 of 13 twinki.co.uk

Year 2 Maths Number and Place Value Workbook

Year 2 Programme of Study – Number and Place Value

Statutory Requirements	Worksheet	Page Number	Notes
Count in steps of 2, 3, and 5 from 0, and in tens from any number, forward and backward	Counting in 2s, 3s, 5s and 10s Worksheet	З	
Recognise the place value of each digit in a two-digit number (tens, ones)	Place Value Worksheet 1, 2 and 3	4 - 6	
Identify, represent and estimate numbers using different representations, including the number line	Representing Numbers Worksheet 1, 2, 3 and 4	7 - 10	
Compare and order numbers from 0 up to 100; use <, > and = signs	Greater Than and Less Than Worksheets	11	
Read and write numbers to at least 100 in numerals and in words	Reading and Writing Numbers to 100	12	
Use place value and number facts to solve problems	Place Value Challenge	13	



Page 2 of 13 twinkl.co.uk

Counting on in 2s, 3s, 5s and 10s

Complete the following sequences:

a) ___ 4 6 8 10 ___

f) ___ 24 21 ___ 15 12

b) 50 45 ___ 35 ___ 25

g) 35 40 ___ 50 ___ 60

c) ___ 6 9 12 ___ 18

h) 111 ___ 81 71 61

d) 90 ___ 60 50 40

i) ___ 32 30 28 26

e) 16 ___ 66

j) 10 20 ___ 50 60

Continue the following sequences:

k) 5 10 15 __ __ __ __ __ __ __ __ __ __ __

03 6 9 __ __ __ __ __ __ __ __ __ __

n) 14 24 34 ___ __ __ __ __ __ __ __ ___ ___

p) 50 55 60 ___ __ __ __ __ __ __ ___ ___ ___

q) 45 42 39

r) 70 68 66

Challenge: Choose a starting number and count in 2 s, 5 s or 10 s from that number. Can you think of a way in which counting in 5 s is different from counting in 2 s or 10 s?



Place Value Worksheet 1

Number	Words	Expanded Form	Picture
12	tens	+ =	88
12	ones		
18	tens	+ =	
10	8 ones	'	
	tens		
	ones	+ =	
	tens		
	ones	+=	
	tens		
	ones	+=	
	tens		
	6 ones	40 +=	
56	tens		
	ones	+=	



Place Value Worksheet 2

Number	Words	Expanded Form	Picture
	tens	50 + 2 =	
	ones		
	3 tens		
	9 ones	+=	
	tens	20 + 7=	
	ones	20 + /	
	tens		
	ones	+=	
75	tens		
/3	ones	+=	
15	tens	+=	
15	ones		
	tens		
	ones	70 + 8=	



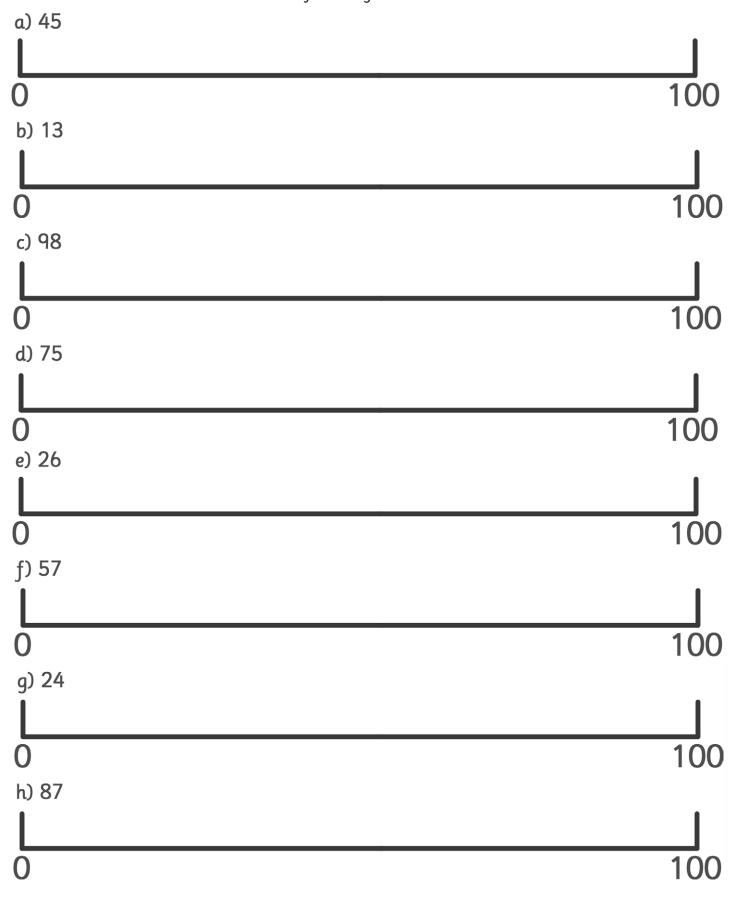
Place Value Worksheet 3

Number	Words	Expanded Form	Picture
22	tens	+ =	
33	ones		
56	tens	+ =	
50	ones	'	
	_4_tens	4	
	ones	+ _4_ =	
	tens	F-0	
	7 ones	50 +=	
61.	tens		
04	ones	+=	
	tens		
	6 ones	80 +=	
92	tens		
72	ones	+=	



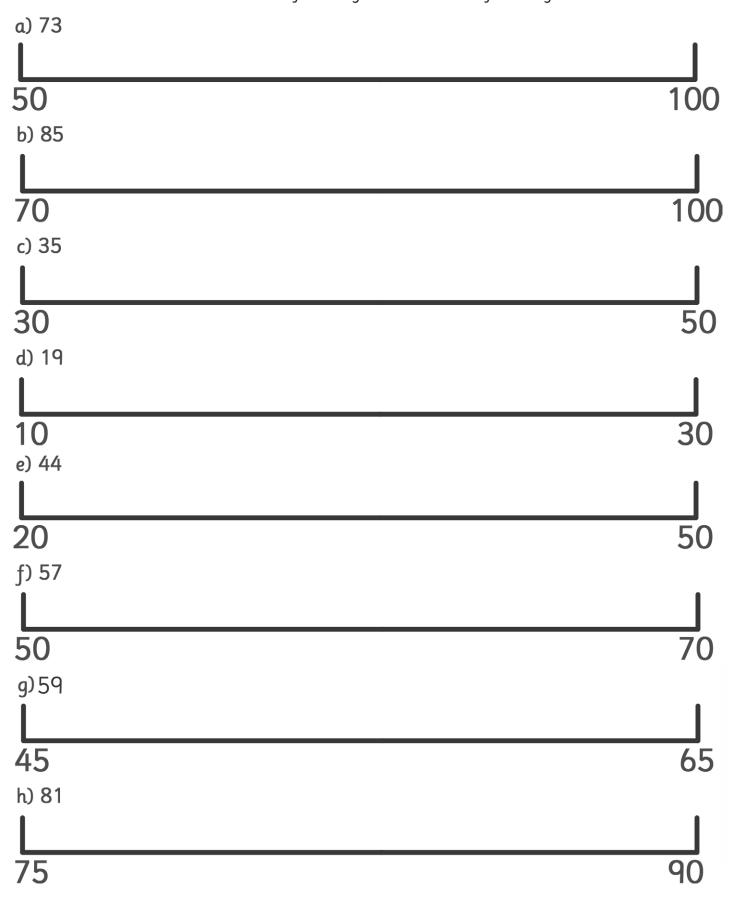
Page 6 of 13 twinkl.co.uk

Draw an arrow to show the following numbers on the 0-100 number lines:



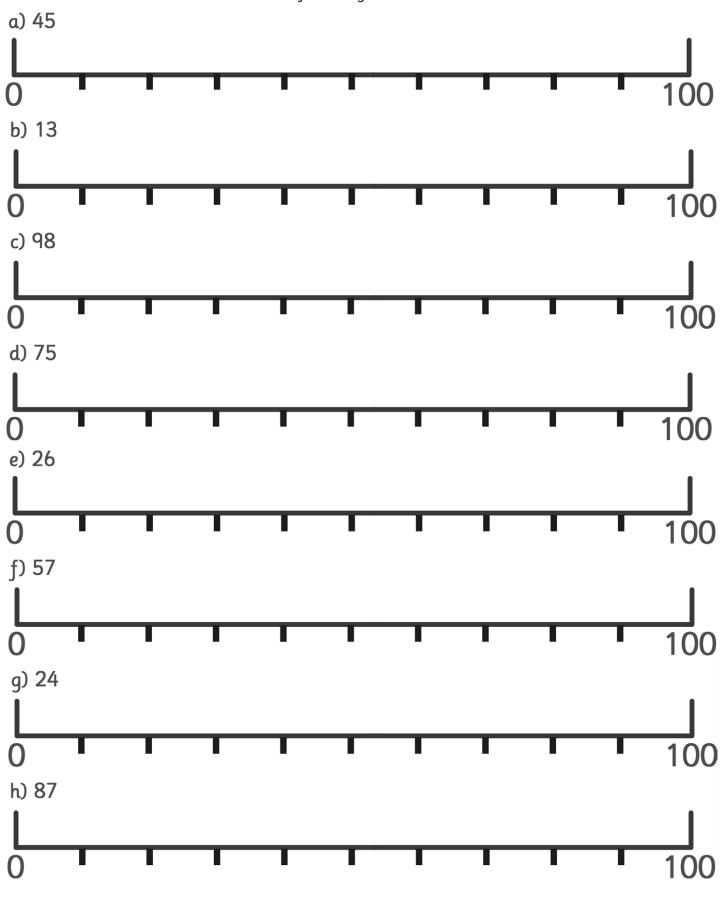


Draw an arrow to show the following numbers on the following number lines:





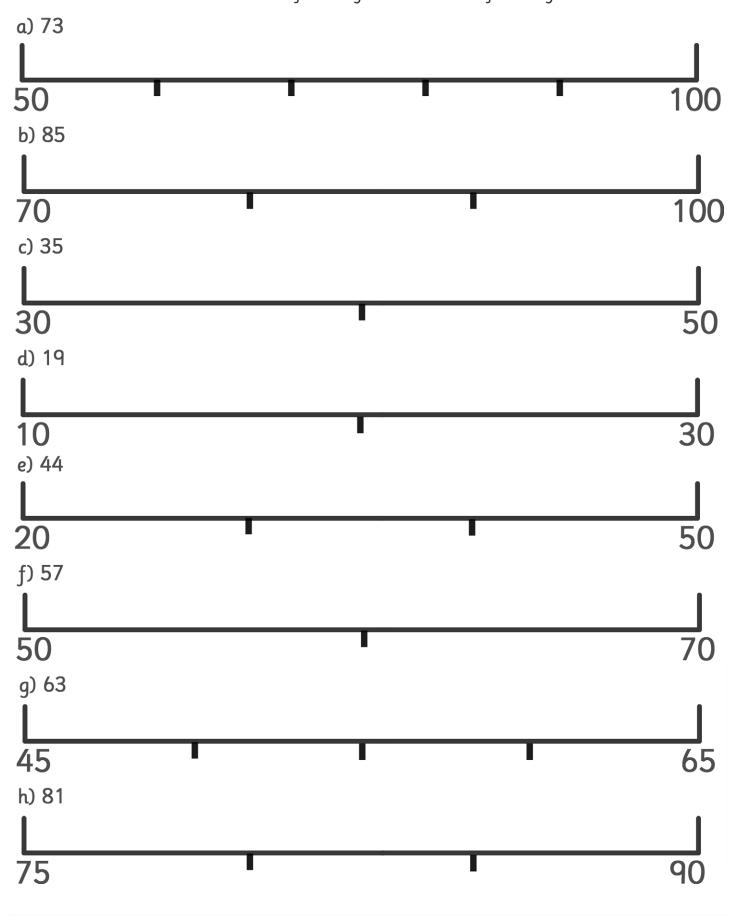
Draw an arrow to show the following numbers on the 0-100 number lines:





Page 9 of 13

Draw an arrow to show the following numbers on the following number lines:





Greater Than and Less Than

Add < or > to the below number pairs to make them correct.

1) 12 15

2) 30 22 3) 100 91

4) 46 41

5) 22 18 6) 64 46

7) 92 20


8) 22 20


11

9) 70 67 10) 25 30 11) 30 24

12) 21

Great! Now try with pictures.





Can you give the below problems a number to make them right?

Reading and Writing Numbers to 100 Worksheet

Can you fill out any missing boxes for each of the numbers below? The first one has been done for you to show you what to do.

Numerals	Number in Words	Tens	Ones	Illustration
23	twenty three	2	3	
17	seventeen			
34				
	fifty six	5	6	
		5	1	
49				
	eighty three			
		7	7	

Challenge

Numerals	Number in Words	Hundreds	Tens	Ones	Illustration



Page 12 of 13 twinkl.co.uk

Place Value Challenge

To take part in this challenge, you will need a ten sided die. If you don't have one use a virtual dice site online.

Each time you roll a number, you must decide where to put it in the grid. The aim of the challenge is to make the value of the numbers increase each time, going on as long as you can. Follow this example through to help you think about the tactics of the game and how you can give yourself more chance to succeed.

Tens	Ones	Action
1	9	First roll = 0 - Placed in ones column in row 2 Second Roll = 9 - Placed in tens column in sixth row
2	0	Third Roll = 4 - Placed in tens column in third row
		Fourth Roll = 7 - Placed in ones column fourth row
4	6	Fifth Roll = 6 - Placed in tens column fourth row
6	7	Sixth Roll = 2 – Placed in tens column second row
		Seventh Roll = 3 – Placed in ones column sixth row
	3	Eighth Roll = 6 – Placed in ones column third row
		Ninth Roll = 3 – Placed in ones column fifth row
9	3	Tenth Roll = 6 – Placed in ones column seventh row
		Eleventh Roll = 6 FAIL - CAN'T MAKE A BIGGER NUMBER
	6	Three bigger numbers made — points scored = 3

Got it? You're ready to make a start. You could also print off another sheet to play against someone else.

Tens	Ones	Points Scored
0	9	

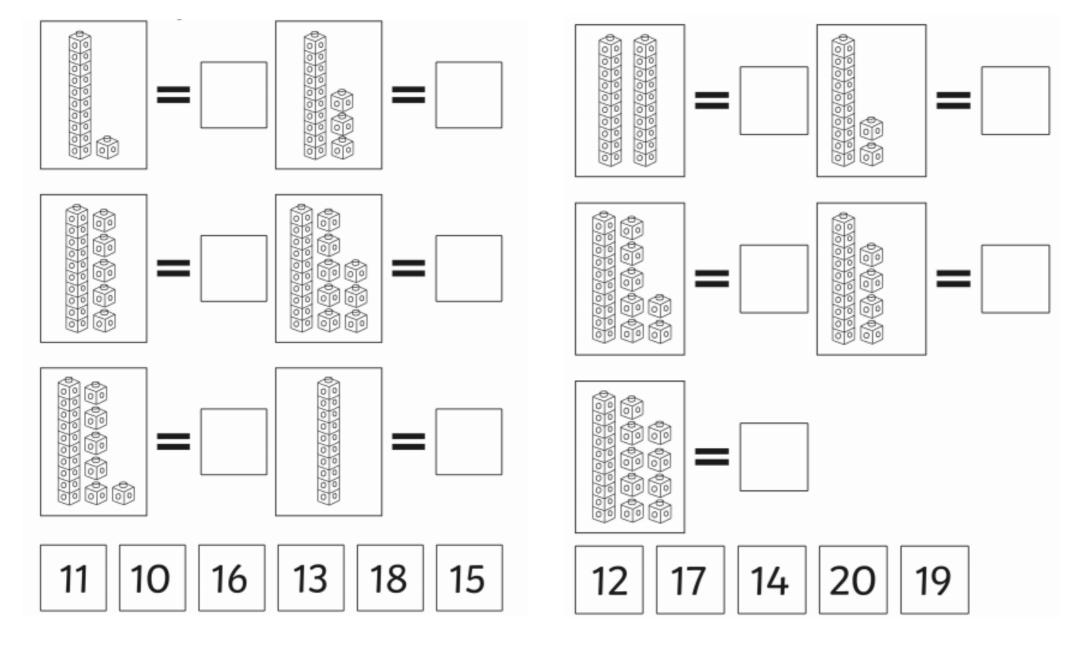
Tens	Ones	Points Scored
1	3	

Tens	Ones	Points Scored
1	9	



Page 13 of 13 twinki.co.uk

Count the number of tens and ones then write the correct number in each box.



Reading and Writing Numbers to 20 Worksheet

Can you fill out any missing boxes for each of the numbers below? The first one has been done for you to show you what to do.

Numerals	Number in Words	Tens	Ones	Illustration
20	twenty	2	0	
17	seventeen			
9				
	two	0	2	
		1	5	
4				
	eleven			
		0	7	

Challenge

Numerals	Number in Words	Hundreds	Tens	Ones	Illustration



The long a spelling patterns				
а	ai	а-е	ay	others
				eigh, aigh, ea

I can segment words into phonemes and recall the corresponding graphemes to spell words. (a-e)

Write the words in sentences below. Use interesting adjectives in your sentences. Underline the $\underline{a-e}$ word

60 € 10 € 10 € 10 € 10 € 10 € 10 € 10 €	


I can read words with the long a-e grapheme.

Read the a-e words. Write the correct word next to each picture.















ape cage cake

wave

tape skate

maze

gate

cave

mane

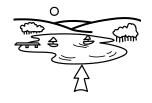
lake

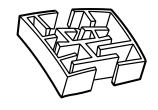
rake

plane



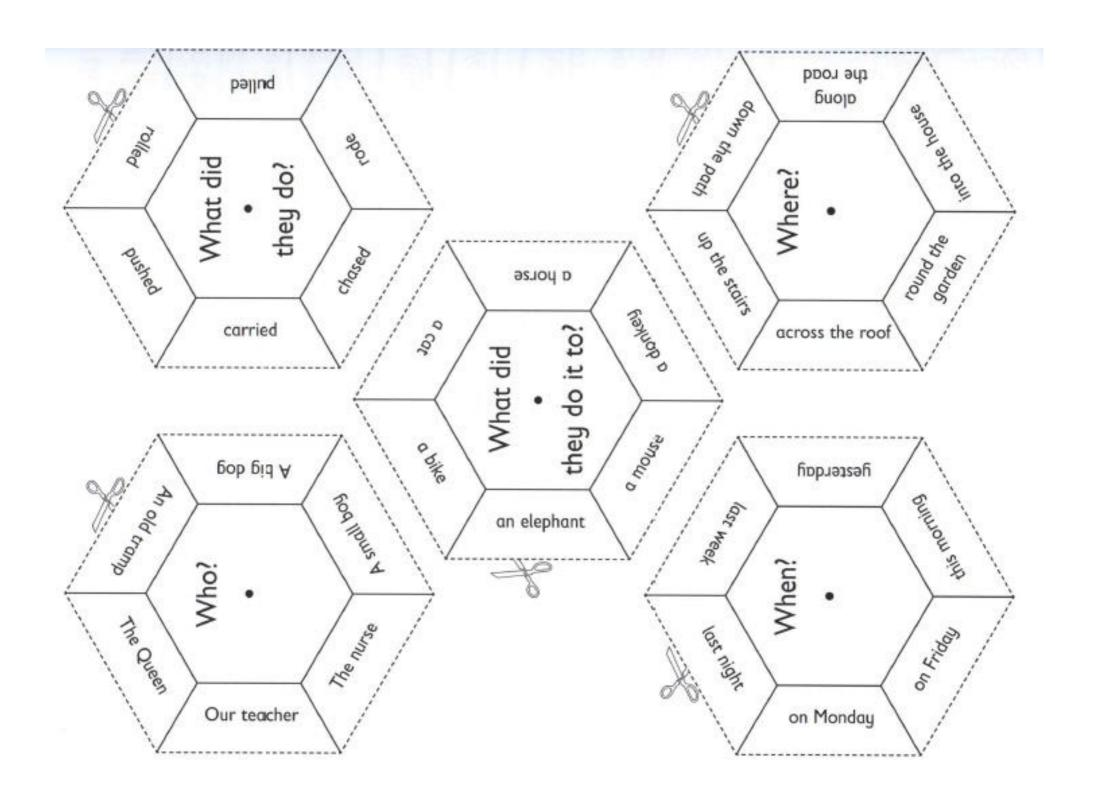












Year 2 Autumn Term **SPaG Mat**

Section 1


Oops! Mr Whoops has made FOUR punctuation mistakes in his sentence. Can you underline the words that should start with a capital letter?

On monday, elena walked her dog pax along the beach in exmouth.

Section 4

Describe three of the animals you can see.

What colour are they? Where are they?



Section 2

Add either ? or ! to complete these sentences.

What time is it now

What an amazing place to be

How are you

Section 3

Write the plural of this word by adding the correct suffix '-s' or '-es':

table T fox 📢

bus 🗰

one table

one fox

one bus

four three two

Section 5

Spell the days of the week

1.1			 L

_
_

S	

S		

Section 6

Use numbers 1-4 to put these sentences in order to make a short story.

Afterwards, she went outside and cycled to the park with her friends.

Selma woke up one hot, sunny day.

Once she was changed, she had some tasty cereal for breakfast.

She got dressed into blue shorts and a yellow t-shirt.

Year 2 Autumn Term SPaG Mat

Section 1

Add the suffix '-ed' to these words:

jump

hunt

buzz

Section 3

Unscramble this sentence:

loves great! Father because he's Everybody Christmas

Section 2

Which common exception word, which you might remember from Year 1, has Mr Whoops been juggling with?



Section 4

This sentence doesn't make sense. Add the word 'and' to make a proper sentence.

I've got the delicious Easter eggs we are going to hide them in the garden for everybody.

Section 5 Match the

contractions to the correct word pairs.
he's she will didn't he is she'll do not don't can not can't did not

Section 6

Find the hidden words in this mini word search.

children
lsaztdjp
iydoorhr
mtiumvse
behindpt
oigfnbet

door children climb behind steak pretty

Section 1

Oops! Mr Whoops has made TWO punctuation mistakes in his sentence. Can you underline the words that should start with a capital letter?

Pete and phillip went to the park on thursday.



Section 4

Describe something in this picture in a whole sentence.



Section 2

Add either ? or ! to complete this sentence.

How lovely it is to see you



Section 3

Write the plural of this word by adding the correct suffix '-s' or '-es':

dish

one dish

two _____



Read the text and answer these questions:

- 1.How many letters are there?____
- 2.How many capital letters are there?
- 3.How many words are there?____

Aisha and Mohan are reading.

Section 6

Use numbers 1-3 to put these sentences in order to make a short story. 1 has been done for you.

He had breakfast, then went out on the slopes and went skiing for hours.

Ranjit got out of bed and put on his warmest clothes.

At the end of the day, he was so tired he fell asleep at dinner!

Year 2 Autumn Term SPaG Mat



Section 1

Add the suffix 'ing' to these words.

kiss

walk

laugh

Section 3

Unscramble this sentence:

my you house? to Can beautiful come



Section 2

Which Year 2 common exception word, has Mr Whoops been juggling with?



Section 4

This sentence doesn't make sense. Add the word 'and' to make a proper sentence.

She saw a gigantic dog outside she thought it was the most beautiful dog she'd ever seen.

Section 5

Match the contractions to the correct word pairs. it'll will not he'l has not she's it will won't he will hasn't she is

Section 6

Find the hidden words in this mini word search.

fwoaicvpallufeayateoxxvstrhglooerteesddrgpnrha

floor every father parent improve old

Section 1

Oops! Mr Whoops has made FOUR punctuation mistakes in his sentence. Can you underline the words that should start with a capital letter?

mel and i went shopping in scotland and had such an amazing time, we went again on friday.

Section 4

Describe this picturein three full sentences.



Section 2

Add either ? or ! to complete these sentences.

What's wrong

How did that happen

That looks really painful



Section 3

Write the plural of this word by adding the correct suffix '-s' or '-es':

five tables four bushes seven matches





one	one	one

Section 5

Read the text and answer these questions:

- 1. How many letters are there?_
- 2.How many capital letters are there?____
- 3.How many words are there?
- 4.How many sentences?____

In March it is Bo's birthday. Is it on a Tuesday?

Section 6

Use numbers 1-4 to put these sentences in order to make a short story.

He had breakfast, then made plans with friends to meet out on the slopes.

Ranjit got out of bed and put on his warmest clothes.

At the end of the day, he was so tired he fell asleep at dinner!

He went out, met his friends and they went skiing for hours.