
Year 6 Home Learning

Hello everyone at home! Our final block of home learning for this academic year! I am sorry that we are not all together as a class for these last three full weeks of term but I am looking forward to telephoning you before the end of term to say a final farewell – and even then, I hope that you will still keep in touch and let me know how you are getting on at secondary school.

Below is the final block of work for the last three complete weeks of term - split into blocks - one for each week. Remember, it is up to you how much you do. Any problems, don't forget that you can always email or telephone school:

enquiries@cranwell.lincs.sch.uk 01400 659001

I hope that you enjoyed the 'Awesome' transition work in our last block. I have treated myself to two books linked to this:



If you are wanting to know a bit more about strategies for meeting the challenges of secondary school, you might like to purchase:





Mrs. Birchenall and Miss Pettitt will be sending out a separate ParentMail just for you Year 6 children with resources linked to puberty, growing up and Sex Education. Please do make sure you cover this topic with an adult at home.

I will eagerly await your farewell letters (see the first week of this block!)

Take care. Miss Hill xx Mrs. Birchenall xx

Year 6 - w/c 29th June 2020

Please continue to complete your daily maths lesson, using the White Rose resources from the website. Remember to also follow the links to BBC Bitesize for even more practice.

You can find your lessons here: https://whiterosemaths.com/homelearnin q/year-6/

Please move onto the section labelled 'Summer Term Week 10 w/c 29th June. The videos are also available on Facebook, if the website is overloaded.

Of course, I'll continue to set tasks on Mathletics, but only do these if you have spare time Start to work through the booklet 'Have you got the grasp for writing?'

This is SPAG revision. There are six weeks of work and so I suggest you cover two topics per week.

Monday

Listen and look at the story retelling of 'The Day the Crayons Quit' by Drew Daywalt.

https://www.youtube.com/watch?v=48 9micE6eHU

Choose one of the coloured crayons and make notes about what they are unhappy about!

How has each crayon tried to persuade Duncan to change his colouring habits?

Brainstorm ideas for which items in our life might be fed up with us! For example, socks, glue sticks, washing machines, etc.

Tuesday

Choose some of the items that you brainstormed yesterday - what might they complain about?

Choose one of these items and start to plan a letter to yourself, explaining why your item is fed up.

Wednesday

Complete the draft of the letter to yourself, explaining why your item is fed up with you.

Thursday

Edit the draft of the letter to yourself, explaining why your item is fed up with you.

<u>Friday</u>

Present your piece of writing in an IMAGINATIVE way!

Check that you can spell these words and that you know what they mean! For any words that you cannot spell correctly, focus on learning these this week. Remember - you could make your own spelling flash cards to use daily if you wish.

accommodate
appreciate
deviate
disproportionate
disastrous
dissociate
individual
interfere
interrupt
infrequent

Now that the lockdown is slowly starting to ease a little, we are all, perhaps, starting to think a bit about the future and life returning to normal or at least the 'new normal'. Although lockdown has presented us all with huge challenges and worries, hopefully, we will also have some happy memories and experiences to look back upon. As Mr. Wilson said at the very start of lockdown, this is a time in history that future generations will be learning about and you might one day get to share your experiences with your own children, grandchildren and even great grandchildren!

Write a letter to your class teacher or TA to say farewell - and send it into us via post or email.

misplace misbehaviour mispronounce

ancient
patient
conscious
delicious
ferocious
immune
committee
telecommunication
correspond
extracurricular
extraordinary
secretary
stationary

My suggestion is that over these next three weeks, you start to think about how to collect together some of these memories and experiences - by making a memory box. In some ways this is similar to a time capsule, but you are not going to bury it!! Some of you may already have a memory box recording your life so far or for a special event or person. You might like to make a new one especially for recording this time. I know lots of you have been keeping a diary - this would make a perfect addition to your memory box!

So... creating our memory box!

Choose the right box

In order to preserve your memories properly, you'll want to choose a box that's going to keep them safe for years to come. It can be tempting to use any old shoe or cardboard box that you have lying around, but these will start to look tired after a while. Instead, I would recommend using a box made from a sturdy material like wood or plastic. If you don't have anything suitable, you can always collect everything and put it into a temporary box for now. Then, when we're all able to return to normal life, you can buy something that's perfect.

You'll always want to think carefully about the size of your memory box. While you'll need it to be big enough to hold plenty of bits and bobs, you'll also want to be able to store it quite easily for years to come. So, try to get the balance right.

Decorate the box.

Make the outside of your memory box personal to you. You could add your names to the box, or cover it in handprints. It's also a good idea to add the date somewhere, so you'll always remember when and why you put the box together.

PE - It's really important that we all stay fit and active. Try to do at least an hour of playing in the garden or walking out with a parent every day. Fresh air makes us all feel better! If you're stuck inside, try a Joe Wicks workout:

https://www.youtube.com/watch?v=-TGEdzRzSbw

German

We hope you have been enjoying practising your German using Duo Lingo.

Keep practising:



https://www.duolingo.com/

Remember to read for pleasure daily.

In our last block, I recommended the book below - it has got lots of short stories to dip in and out of.

You might like to read - The Book of Hopes: Words and Pictures to Comfort, Inspire and Entertain Children in Lockdown.

You can read it all online at:

https://literacytrust.org.uk/familyzone/9-12/book-hopes-for-childrenduring-lockdown/

Year 6 - w/c 6th July 2020

Please continue to complete your daily maths lesson, using the White Rose resources from the website. Remember to also follow the links to BBC Bitesize for even more practice.

You can find your lessons here: https://whiterosemaths.com/homelearnin g/year-6/

Please move onto the section labelled 'Summer Term Week 11 w/c 6th July The videos are also available on Facebook, if the website is overloaded.

Of course, I'll continue to set tasks on Mathletics, but only do these if you have spare time

Check that you can spell these words and that you know what they mean! For any words that you cannot spell correctly,

focus on learning these this week. Remember - you could make your own spelling flash cards to use daily if you

> wish. explanation examination vacation information embarrassment environment

amusement nourishment smoulder boulder marvellous

oblivious anonymous college

> privilege allege astern

govern cavern orifice

suffice sacrifice sufficient

efficient inefficient

fit and active. Try to do at least an hour of playing in the garden or walking out with a parent every day. Fresh air makes us all feel better! If you're stuck inside,

TGEdzRzSbw

Start to work through the booklet 'Have you got the grasp for writing?'

This is SPAG revision. There are six weeks of work and so I suggest you cover two topics per week.

Please see the Talk for Writing Booklet below. MONSTERS

Monday - complete introduction, activity 1 & 2 Tuesday - complete activity 3, 4 & 5 Wednesday – complete activity 6 & 7 Thursday - complete activity 8 & 9 Friday - complete activity 10 - just the first draft of your monster

report.

Pick your keepsakes carefully

Your memory box is personal to you but here are some ideas of items you might like to include:

- Labelled photographs of activities you have completed, whether that might be school tasks, garden projects, photos of your family on walks
- Letters and emails from family & friends.
- An email from Mr. Wilson to the children of our school.
- Something you have made.
- A favourite recipe you have discovered.
- A painted pebble like those many of you have placed on your walks around Cranwell.

Geography - complete the World Water Day comprehension activity.

Choose the level of difficulty of questions that you feel is most appropriate.

*=easiest

*** = hardest

PE - It's really important that we all stay

try a Joe Wicks workout:

https://www.youtube.com/watch?v=-

German

We hope you have been enjoying practising your German using Duo Lingo.

Keep practising:



https://www.duolingo.com/

Reading - The Summer Reading Challenge

Hopefully, you've had time to explore the wonderful world of books over the past few weeks, so are you ready for the Summer Reading Challenge? Have a look at this website for details about how to get involved, including helpful tips on how to access new books if you're stuck in the house: https://summerreadingchallenge.org.u

	<u>k/</u>
	TÜİNG
	2018 TELLY
	SONID

<u>Year 6 - w/c 13th July 2020</u>

Start to work through the booklet Please continue to complete your daily Please see the Talk for Writing maths lesson, using the White Rose 'Have you got the grasp for writing?' Booklet below - MONSTERS resources from the website. Remember to also follow the links to BBC Bitesize This is SPAG revision. There are six Monday - edit your Monster report. for even more practice. weeks of work and so I suggest you Tuesday - present your Monster You can find your lessons here: cover two topics per week. report in neat. https://whiterosemaths.com/homelearnin Wednesday - complete activity 14 - a g/year-6/ wanted poster. Please move onto the section labelled 'Summer Term Week 12 w/c 13th July For the last two days of this week -The videos are also available on Facebook, and the final two days of term next if the website is overloaded. week, choose one of the story starters from Pobble 365 (find this in Of course, I'll continue to set tasks on the resources below this grid) - they Mathletics, but only do these if you have all focus on a different type of spare time monster. Use the image as a prompt to writing your own story about a monster - you could even base your story on the monster that you created in our Talk for Writing task. The prompt cards also have some useful supporting writing tasks, if you want to have a go. Remember to plan, draft and edit your story. Hopefully you will have time to produce a final, neat version of your story too! Check that you can spell these words -You needn't finish the box in one go, and and that you know what they mean! For can take your time to hand pick and Geography - research ways to any words that you cannot spell correctly, collate special items. You can even conserve water. focus on learning these this week. create a digital version of the memory Remember - you could make your own box by saving your photos and writing Plan, design and produce a poster encouraging people to save water. spelling flash cards to use daily if you your memories on a word document. wish Literature Your poster needs to emphasise why it is so important to save water & also conjecture culture give helpful strategies for saving unnecessary water. unprofessional overconfident overproduction overflow outrageous outperform autobiography automobile difference innocence reference silence conference accusingly accidentally automatically reign foreign discourage discuss Complete activity 11 from the Monsters -PE - It's really important that we all Reading - The Summer Reading

Talk for Writing Pack - Draw a map of your monster's land.

stay fit and active. Try to do at least an hour of playing in the garden or walking out with a parent every day. Fresh air makes us all feel better! If you're stuck inside, try a Joe Wicks workout: https://www.youtube.com/watch?v=-

TGEdzRzSbw

Challenge

Hopefully, you've had time to explore the wonderful world of books over the past few weeks, so are you ready for the Summer Reading Challenge? Have a look at this website for details about how to get involved, including helpful tips on how to access new books if you're stuck in the house: https://summerreadingchallenge.org.uk/





Talk for Writing Home-school booklet

Monsters

by James Walker



© Copyright of James Walker and Talk for Writing 2020.

Permissions: Sharing the web link / URL to where this booklet sits on the Talk for Writing website with colleagues and parents is encouraged, but no part of this publication should be re-uploaded elsewhere online, reproduced or altered without permission.

www.talk4writing.com





Monsters

A workbook by James Walker





Professor Behemoth's Monsterology



World famous monster expert Professor Behemoth is putting together a *Monsterology* of different types of monsters and beasts. He has spent years researching all sorts of weird and wonderful monsters and has a wide variety for his encyclopedia. Your job, in this booklet, is to provide the professor with another entry for his book; you'll have to use your imagination unless you have actually seen a monster!



Information with a touch of 'faction'

In this workbook, we are going to be writing an information text about a made-up monster or beast. Even though this is a non-fiction genre of writing, we can still be inventive and creative. I like calling it FACTION when teaching it (the form fits information about facts but the content is fiction).

To get us started, here is a model of a fictional information text about swamp monsters. As you are listening, you might want to think about which type of monster you will write about. Have a read below and then listen to me read it aloud here:

https://soundcloud.com/talkforwriting/swamp/s-28ED2KJCK6n



Swamp Monsters

Do you ever wonder what might be lurking in the murky swamps of our world? Rumour has it that the fabled swamp monster is not just a creature mentioned in myth and legend but it actually exists! Now is your chance to find out all that has been discovered about this unique being.

Swamp monsters are rumoured to inhabit the most remote and humid swamps of the Amazon rainforest. Living in total solitude, it is believed that there is, perhaps, only one swamp monster on our planet, making it a mystery how they reproduce. Dr Patrick Thurston - world renowned monsterologist from Bristol University - could perhaps be the only living person ever to see this magnificent creature: "You cannot believe the pure majesty of the swamp monster. They seem as if they are 'one with the swamp' living in pure harmony with their habitat."

Swamp monsters don't just live in swamps they resemble them. Being experts in camouflage, they are indistinguishable from their environment. Their bodies are made from this environment: limbs of gnarled branches, incredibly long fingers and glowing, iridescent hair which changes colour to match their mood. The most incredible thing about a swamp monster is that they have translucent breathing tubes meaning they can stay underwater indefinitely but continue to breathe.

Have you ever wondered what a swamp monster eats? Their diet consists of herons, rats and even alligators which they hypnotise with their ever-staring, haunting eyes. Transfixed, any animal is helpless to the swamp monster who squeezes the life from them with its lean, powerful limbs. The swamp monster's tongue has the ability to taste the air; this allows it to identify when its prey is close by.

If you are now tempted to try and spot a swamp monster, we advise extreme caution! This beautiful but deadly creature should be left in solitude to be studied only by experts trained in monsterology.

Activity 1: Match the vocabulary to its definition

You might not know all of the vocabulary that is in our model text. Don't worry as this activity will help! Match the word to the correct definition and then check at the end of the booklet to see if you have them all right.

Word	Definition
myth	not distinguishable
translucent	the state of living alone in seclusion
indistinguishable	agreement or harmonious relations
resemble	displaying lustrous colours like those of a rainbow
renowned	a traditional or legendary story
majesty	rugged, bent, twisted or weather-beaten
iridescent	to be like or similar to
harmony	permitting light to pass through but any objects on the other side are not clearly visible
gnarled	to hold motionless with amazement
solitude	supreme greatness
transfixed	to be celebrated or famous

You could magpie some of these words and use them in your own writing later on.



Activity 2: Underlying pattern of information texts

Let's go back to the model text. I have picked out the underlying pattern for you by boxing up the structure for you; this will help guide your writing.

Remember this is just a guide and, if you are confident, you could add in extra paragraphs, different sections, diagrams etc.

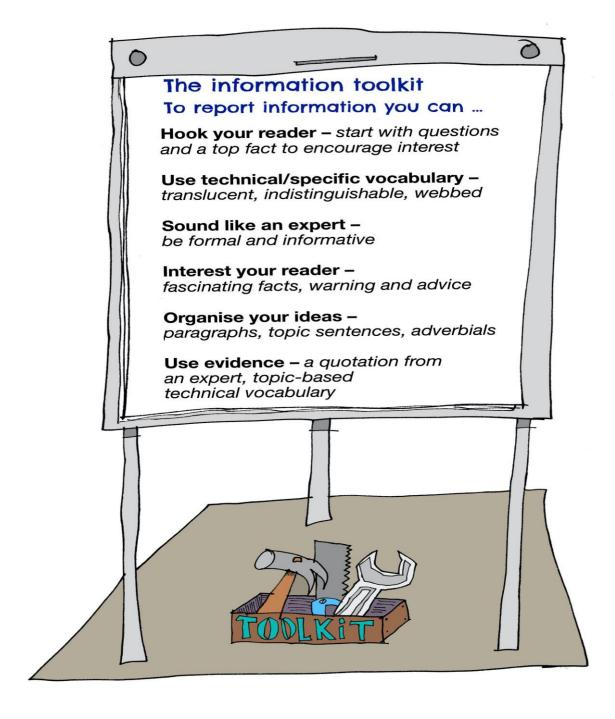
Titl e	Swamp Monsters
Opening hook - to make the reader interested in finding out more. Fascinating fact for interest	Do you ever wonder what might be lurking in the murky swamps of our world? Rumour has it that the fabled swamp monster is not just a creature mentioned in myth and legend but it actually exists! Now is your chance to find out all that has been discovered about this unique being.
Habitat	Swamp monsters are rumoured to inhabit the most remote and
Information about the area the creature	humid swamps of the Amazon rainforest. Living in total solitude, it is believed that there is, perhaps, only one swamp
lives in	monster on our planet, making it a mystery how they reproduce. Dr Patrick Thurston - world renowned monsterologist from Bristol University - could perhaps be the only living person ever to see this magnificent creature: "You cannot believe the pure majesty of the swamp monster. They seem as if they are 'one with the swamp' living in pure harmony with their habitat."
Appearance Information about what the creature looks like including	Swamp monsters don't just live in swamps they resemble them. Being experts in camouflage, they are indistinguishable from their environment. Their bodies are made from this environment: limbs of gnarled branches, incredibly long
evidence	fingers and glowing, iridescent hair which changes colour to match their mood. The most incredible thing about a swamp monster is that they have translucent breathing tubes meaning they can stay underwater indefinitely but continue to breathe.

Diet Information about what the creature eats	Have you ever wondered what a swamp monster eats? Their diet consists of herons, rats and even alligators which they hypnotise with their ever-staring, haunting eyes. Transfixed, any animal is helpless to the swamp monster who squeezes the life from them with its lean, powerful limbs. The swamp monster's tongue has the ability to taste the air; this allows it to identify when its prey is close by.
Warnings and advice to the reader	If you are now tempted to try and spot a swamp monster, we advise extreme caution! This beautiful but deadly creature should be left in solitude to be studied only by experts trained in monsterology.

Activity 3: Let's look at the toolkit



Before we start thinking about our own ideas for our monster, we need to look closely at the text and see what writing tools/tips/tricks the author has used so we can do the same in ours. Here is a toolkit I have made for writing information texts.







You might have heard your teachers talking about 'being formal'. The best way to explain it in this type of writing is to: **SOUND LIKE AN EXPERT**.

Imagine you are David Attenborough narrating a TV show or your writing will feature in a non-fiction book from the library. We don't need to make our reader laugh, persuade them or in fact give any opinion at all. Our main job is to give information as precisely as possible.

Here are two texts. Spot which is formal and which is informal!

- 1) Swamp monsters have a proper rancid diet. They love to eat all sorts of weird and unusual stuff like slugs uuurrrggghhh! Also, they glug down the dirty swamp water by the gallon!
- 2) It has been discovered that swamp monsters have an unusual diet. In the main, these creatures are known to consume only gastropods. In addition, they have a preference for water from their swamps as it contains essential minerals.

Which one is **informal** and why? Which one is **formal** and why?

Now decide whether these are formal or informal sentences?

- ★ I really want you to come to my party please come! formal/informal
- ★ Henry VII didn't like his wife he chopped off her head! formal/informal
- ★ The teacher-pleaser machine is a state-of-the-art contraption. formal/informal
- ★ Your presence is requested at the Queen's celebration. formal/informal
- ★ At 6:00pm on the 24th December Mr Jones was arrested by the police and detained at the local police station.

 formal/informal

Challenge: can you re-write each sentence the other way round so the formal ones become informal and the informal ones become formal!

Activity 5: Topic sentences

You might have noticed that the model text does not have sub-headings. Instead, in Year 6, we can use TOPIC SENTENCES. These are like little introductions to the paragraph allowing you to add more detail than you would in a simple heading.

Examples from our model:

Swamp monsters don't just live in swamps they resemble them.

This topic sentence introduces our APPEARANCE paragraph

Have you ever wondered what a swamp monster eats? This topic sentence introduces our DIET paragraph and uses another question to interest the reader.

Swamp monsters are rumoured to inhabit the most remote and humid swamps of the Amazon rainforest.

This topic sentence introduces the paragraph which is about DIFFERENT SPECIES and HABITAT.



★ Use these examples to have a go at writing some topic sentences of your own for the topics below




Topic sentences for the appearance, diet and habitat of a lion:



Topic sentences for the habitat, diet, and appearance of a swamp monster:



Topic sentences for the appearance, powers, enemies or abilities of a storm giant:



Activity 6: New ideas

Now comes the fun part! You need to write an information text about a monster beast for Professor Behemoth's Monsterology. The choices are endless and I am sure that you already have an idea about what you might do but here are some pictures that might inspire you.














★ Coming up with ideas! I have given you a few ideas for what your different paragraphs could be about below and I am sure that you can think of others. Use the space to get as many ideas down as you can or use separate paper

Appearance	Diet
-	-
-	-
-	-
Habitat	A bilities
_	-
-	-
-	-
Friends/Enemies	Weapons/Power
	_
	S
-	-
- -	- -
- - -	s - -
- - -	- - -
- - -	- - -
- - -	s - - -
Quotations from an expert	s - - - -
Quotations from an expert	- - -
	- - -
	- - -
	- - -
	- - -

Activity 7: Draw your monster



To help you get a real picture of what your monster is like, have a go at sketching them.

Activity 8: Planning


Now we are going to organise our ideas into a box-up planner to
help structure your writing. Remember you can pick different
topics than appearance, habitat and diet and also you can have
your quotation in a different section. I have left the right-hand
column blank as you might want to have 2, 3, 4, 5 or 6 different
sections so draw your own lines!

t section. I have left the right-hand want to have 2, 3, 4, 5 or 6 different lines! Structure of monster Your information text ideas Title of monster Opening hook - to make the reader interested in finding out more. Fascinating fact for interest Habitat Information about the area the creature lives in

Appearance	
Information about wh	hat
the creature looks li	ike
including evidence	
Diet	
Information about wha	at
11 . 1 . 1 .	
the creature eats	
The creature eats	
tne creature eats	

<mark>'arnings and advice</mark> to ne reader
e reader

Activity 9: Talk your plan through



It is really important to have a good read through your plan to make sure that it makes sense. Why not read it aloud to someone in your house and see if they have any suggestions for how to improve it.

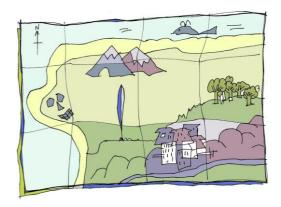
Activity 10: It's time to write your monster report

To help you with your writing, you have lots of different things to help you:

- ✓ The original text about monsters
- ✓ The toolkit for reporting information
- ✓ Your ideas page
- √ Your diagram
- ✓ The vocabulary we learned from the model
- ✓ And most importantly, your plan

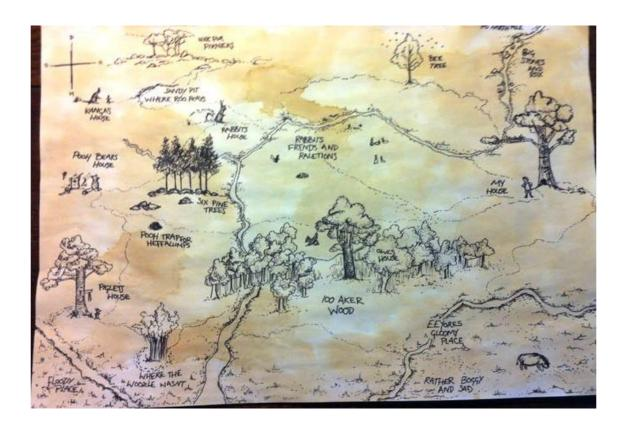
Draft your ideas on one piece of paper and edit it so you really like the words you have chosen. Read it through again to check spelling and punctuation and then write your final draft.

Activity 11: Draw a map of your monster's land



One of my favourite things about reading children's books is when you find a map right at the beginning of the land in the story. I keep referring to the map as they talk about the different locations and settings in the story. I am sure that you have done the same. I thought it would be a great idea for you to design and draw your own map of where your giant lives.

- **★** Step 1: draw the outline of your map
- ★ Step 2: fill in the landmarks: trees, rivers, boulders, mountains, volcano, cities, sea, swamps
- ★ Step 3: make up names for the different areas of your map
- ★ Step 4: stain the map to make it look old by using a used (and cool) tea bag to turn the paper brown. You don't need to get it that wet for it to change colour
- ★ Step 5: When it is dry, cut or rip the edges of the paper to make it look old and worn. A small hole in the middle of the map can look great



Activity 12: Giving feedback

An important part of writing is giving feedback to the writer.

Normally, in school, this is probably done by your teacher and sometimes by other children in your class. Read my paragraph of information writing underneath.



Correct up any errors and then leave me some feedback based on the toolkit from earlier in the booklet. Is it formal enough? Is there a topic sentence? Is it interesting? Does it engage the reader?

Diet:

Ogres clubs there pray to death and then feast on the carcasses. Many ogres keep the bones and use them to festoon their caves; skulls being their main bone of choice! Disgusting isn't it. Their favourite thing to eat are definitely ofter or beaver cub's which they cruelly take from their mothers.

Feedback:

Activity 13: Extension writing choices

- ★ You are not finished yet! There are lots of different bits of writing you could do if you are enjoying this unit:
- ★ Write another report about a real animal (lion, great white shark)
- ★ Write another report about a different beast (vampire, ogre)
- ★ Write a fact-file for your monster
- ★ Write a newspaper report about a monster on the loose
- ★ Write a set of Instructions for How to Trap a Monster
- ★ Write a discussion text like Should Monsters be Allowed to Live on Earth?

Activity 14: WANTED Poster


Imagine the monster or beast you have written about is on the loose! Design a WANTED poster calling on the public to help hunt down and capture them before it is too late. You might want to include:

- ★ A reward
- ★ Who to contact if they see the monster
- ★ What the monster has done why they are dangerous
- ★ Where they were last spotted




Book recommendations


Below are books that I would recommend for Year 6 that feature a monster or a beast. If you have read some of them, why not do a book review?




A Monster
Calls by
Patrick Ness



Skellig by David Almond



Malamander by Thomas Taylor




Odd & the Frost
Giants by Neil
Gaiman




The Iron Man by Ted Hughes




Crater Lake by Jennifer Killick




The Wild Robot by Peter Brown




Fantastic Beasts by JK Rowling




Beowulf by Michael Morpurgo



The Girl of Ink and
Stars by Kiran
Milwood
Hargrave



The Creakers by Tom Fletcher



Percy Jackson and the Sea of Monster by Rick Riordan

If you enjoyed this activity, why not tune in to the creative writing show Radioblogging each morning at 9:30am with Pie Corbett. Visit RadioBlogging.net

I hope you have enjoyed working through this workbook. Please share any work produced by tweeting me @MrWalkerPrimary

James Walker a Year 6 Teacher and TalkForWriting Trainer from Bristol.

Answers to vocabulary

myth a traditional or legendary story

translucent - permitting light to pass through but objects on the other

side are not clearly visible

indistinguishable – not distinguishable - to be like or similar to resemble

- to be celebrated or famous renowned

supreme greatness majesty

iridescent displaying lustrous colours like those of a rainbow

- agreement or harmonious relations harmony

gnarled - rugged, bent, twisted or weather-beaten

solitude - the state of living alone in seclusion transfixed - to hold motionless with amazement

Answers to formality

- ★ I really want you to come to my party please come! formal/informal
- ★ Henry VII didn't like his wife he chopped off her head! formal/informal
- ★ The teacher-pleaser machine is a state-of-the-art contraption. **formal**/informal

- ★ Your presence is requested at the Queen's celebration. formal/informal
- ★ At 6:00pm on the 24th December Mr Jones was arrested by the police and detained at the local police station.

formal/informal





James Walker is a teacher who also works as a trainer with Talk for Writing to help schools develop the approach.

Edited and designed by Julia Strong

Prepared for online distribution by Nick Batty

To find out more about Talk for Writing, visit www.talk4writing.com.

This resource is copyright. All materials herein, texts and supporting resources are copyright to James Walker & Talk for Writing. They are to be used to support children/staff/parents in home-learning ONLY and not for commercial gain or for training or sharing widely, in their original form or any variations. They must also not be shared online or on any social media platforms.



Thanks to Lauren Stringer and all the authors of graphics from Flaticon.com, including Freepix, Smashicons, and Becris and Valeria from Pexels.com, for sharing their content.





Story starter!

Thump...Thump...His footsteps thundered down the road, causing passers-by to stare in amazement, dogs to howl in back yards and alarmed old ladies to peer out of their bedroom windows wearing petrified looks on their faces.

His legs were as long as oak trees, his torso was as wide as a house and his fists were as heavy as tractors: this metallic monster meant business.

"Number 28 checking in. Over." He spoke into the radio set, built in to his helmet.

His instructions crackled back through the earpiece. He knew what he had to do...





Question time!

- Who/what is Number 28? What is his mission? Where has he come from? Who is he speaking to?
- Do robots have feelings? Will there be robots around in the future?
- If we all had a personal robot that belonged to us, would this be a good thing or a bad thing?





Sentence challenge!

- Can you write a sentence that uses an apostrophe for omission?
- E.g. cannot =can't
- I have = I've
- he will=he'll
- Can you write a sentence that uses an apostrophe for possession?
- E..g. The robot's suit
- Number 28's head





Sick sentences!

- These sentences are 'sick' and need help to get better. Can you help?
- He was really big.
 People were scared.
 His big body walked down the street.



Story starter!

The engine screamed as the wheels spun round. His heart pounded. Tim knew that he only had seconds to act.

There was a long, moss-covered log wedged underneath the jeep, preventing it from moving. The wheels continued to spin pointlessly, smoke starting to billow out from underneath the bonnet.

A terrifying roar filled his ears, and he knew the monster was right behind him. He could feel the ground shake beneath him as its gigantic feet collided with the ground. He knew what would happen if it caught him, and



muttered a prayer beneath his breath.

Tim suddenly found himself lunging forward. He realised that the wheels must finally have found some traction, and he breathed out with relief as he sped off onto the path once again; the wheels of the jeep content to be chewing up the firm gravel once again.

The chase was back on, and the T-Rex let out another blood-chilling roar, determined not to let its prey escape...



Question time!

- How do you think Tim is feeling?
- What has caused the jeep to stop moving?
- Why is he all alone and being chased by a dinosaur?
- Are there other dinosaurs or people close by?
- How will Tim manage to escape?
- If you could bring back the dinosaurs, would you?
- Might it be possible to bring them back one day?





Sentence challenge!

Can you make a list of all of the noises a T-Rex might make whilst pursuing its prey?

Can you use these words in a sentence?
They are called onomatopoeia - they sound like their meaning.



Story starter!

It came from the sea, calmly at first. An enormous, slithering tentacle slowly oozing its way over the top of the sea wall, exploring the metal and concrete shapes with suckers the size of your front door.

Then, as more and more people came, and shrieks and cries of alarm filled the air, the creature became angry. All hell broke loose...

In an almighty tangle of limbs and water and buildings and people, the beast came violently exploding out of the frothing water. The normally sturdy metal supports of the buildings groaned under the extreme weight of the gigantic tentacles crushing them. Panic. Complete panic set in.

But where had the creature come from? What did it want? How could anybody stop it?

There wasn't time for people to think. Only to run...





Question time!

- Where do you think the creature has come from?
- What do you think it usually eats?
- Why do you think it has come up to the surface?
- What do you think its feelings are towards humans?
- Is it possible that there are sea creatures as big as this one lurking in our waters?





Sentence challenge!

Insert commas in the correct places in the sentence below.

Viciously an enormous tentacle exploded out of the frothing bubbling water heading straight towards a crowd of anxious people.





Sick sentences!

These sentences are 'sick' and need help to get better. Can you help?

- A tentacle came out of the water.
- The creature had a big head and big eyes.





Perfect picture!

Imagine the creature is out of the water. Can you draw or describe what its entire body Looks like?