HOME LEARNING ACTIVITIES – Year 2 (15 th -26 th June)				
Hello everyone! It was lovely to chat to your parents and some of you last week. Your Home Learning Tasks look a little different this time. Try to complete one English and one Maths task every day. Remember to carry on reading and getting as much physical exercise as possible! Your handwriting and sentence work is vital. So keep practising those. Maths is equally important. Do log on to mathletics and try different questions from different topics. Revision will help you remember your concepts. Keep smiling and stay safe. Look after yourself and remember to help your parents too! Mrs Hall				
<u>ENGLISH</u> <u>The Magical Teaching Box.</u>	MATHS			
ACTIVITY 1 Read through the story of 'The Myth of Pandora's Box.' Talk about the story with someone on your house. What do you think the box looked like? Draw the box. What do you think might be in the box? Draw or write your ideas.	Practise counting in multiples of 5 from 0-100. This will help you tell the time when reading the time to the five minute interval!			
ACTIVITY 2 Continue reading the story of 'The Myth of Pandora's Box' What do you think the evil looked like that came out of the box? Look at the example given then draw your own. Did you like the story? Why did you like it?	 What do you do in the morning? afternoon? early evening or late in the evening? Think of 5 different activities you might do at the different times of the day. Insert these into to correct part of the table. Can you record exactly what time you ate your lunch? Took a bath? Ate your breakfast. 			
ACTIVITY 3 Read all about Zeus. Sketch your own picture of Zeus and label the features listed in the description.	Clock wise & Anti-clockwise Study an analogue clock carefully. Watch the direction in which the hands move around the clock. Practise turning in a clockwise and anti- clockwise direction.			

ACTIVITY 4	CRAFT – CLOCKS	
Re-read the whole story.	Make your own clock face, you could use the template provided or you	
Complete the comprehension questions.	could create your own design. (I've used a paper plate, card for the	
Remember to write using complete sentences, don't forget your capital	hands and a paper fastener to fasten the minute and hour hand before!)	
letters and full stops oh don't forget to use your best handwriting!		
tetters and fail stops on don't forget to use your best handwriting:	Make your hands so they move clockwise and anti-clockwise.	
ACTIVITY 5	O'clock / Half past	
Alphabetical Order.	https://resources.whiterosemaths.com/wp-content/uploads/2020/05/Y2-	
Look at the list of words Apollo the Greek god of knowledge found in	Summer-Block-3-PPT1-0_clock-and-half-past-2020.pptx	
the story.	Complete the activity –	
Record these words into alphabetical order.	https://resources.whiterosemaths.com/wp-content/uploads/2020/04/Y2-	
Record these words theo diphabetical order.	<u>Summer-Block-3-W01-0_clock-and-half-past-2020.pdf</u>	
ACTIVITY 6	QUARTER TO QUARTER PAST	
Vocabulary - Look at some of the amazing vocabulary used in the story.	https://resources.whiterosemaths.com/wp-content/uploads/2020/05/Y2-	
Some of these words you will have heard before, some you won't. Use	Summer-Block-3-PPT2-Quarter-past-and-quarter-to-2020.pptx	
the dictionary to find the meaning of these words then match the word	Complete the activity –	
to the correct meaning.	https://resources.whiterosemaths.com/wp-content/uploads/2020/04/Y2-	
to the confect meaning.	Summer-Block-3-WO2-Quarter-past-and-quarter-to-2020.pdf	
	TELLING THE TIME IN 5 MINUTE INTERVAL	
ACTIVITY 7 -	https://resources.whiterosemaths.com/wp-content/uploads/2020/05/Y2-	
Sentences. Now you know what these words means can you select 5 of	Summer-Block-3-PPT3-Telling-time-to-5-minutes-2020.pptx	
the words and create your own sentences? Remember to punctuate	Complete the activity –	
your sentences correctly and write using your neatest handwriting.	https://resources.whiterosemaths.com/wp-content/uploads/2020/04/Y2-	
	Summer-Block-3-WO3-Telling-time-to-5-minutes-2020.pdf	
ACTIVITY 8	5 MINUTE INTERVALS	
Read the poem 'The Magic Box' written by Kit Wright. You could also	Use the clock that you made. Work with your Mum or Dad, ask them to	
listen to poem at <i>https://www.bbc.co.uk/bitesize/clips/zkpmhyc</i>	put the hands in different positions to show different times of the day.	
	(5 minute intervals, quarter to and quarter past) Practise reading the	
Talk about the poem What is your favourite item in the box? Why?	times on the clock face. This is tricky you will need lots of practise!	
Is it a happy or sad poem? What makes you think that?		

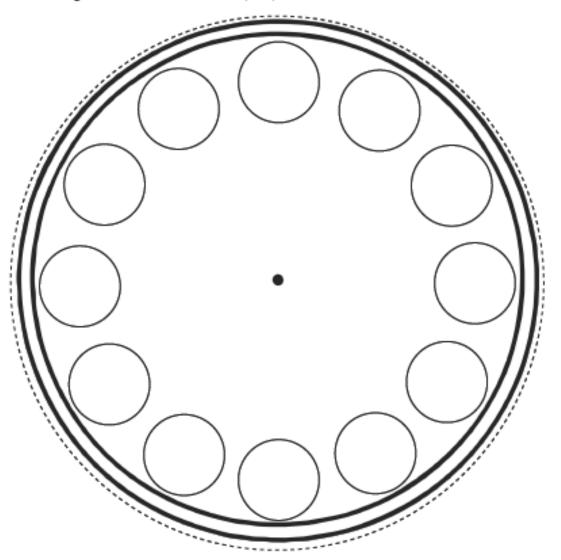
ACTIVITY 9	HOURS IN A DAY
Create your own 'Magic Box'	<u>https://resources.whiterosemaths.com/wp-content/uploads/2020/05/Y2-Summer-Block-3-PPT4-Hours-and-days-2020.pptx</u>
You could make your own using a shoe box or make your own using	Complete the activity –
junk modelling bits and bobs.	<u>https://resources.whiterosemaths.com/wp-content/uploads/2020/04/Y2-Summer-Block-3-WO4-Hours-and-days-2020.pdf</u>
ACTIVITY 10 Write your own Magic Box Poem. Use the writing frames to help you Brainstorm and record 9 of your favourite things people or places. Organise your ideas into three verses. Describe your magic box, what is it made of? What is on or in it? Complete your final verse.	FINDING AND COMPARING DURATION OF TIMES https://resources.whiterosemaths.com/wp-content/uploads/2020/05/Y2- Summer-Block-3-PPT5-Find-durations-of-time-2020.pptx https://resources.whiterosemaths.com/wp-content/uploads/2020/05/Y2- Summer-Block-3-PPT6-Compare-durations-of-time-2020.pptx Complete the following activities - https://resources.whiterosemaths.com/wp-content/uploads/2020/04/Y2- Summer-Block-3-W05-Find-durations-of-time-2020-1.pdf https://resources.whiterosemaths.com/wp-content/uploads/2020/04/Y2- Summer-Block-3-W06-Compare-durations-of-time-2020-1.pdf


Clock Face Template


You will need:

- Scissors
- A split pin

Cut out the clock face and the clock hands. Stick the numbers in the correct place. Attach your clock hands with a split pin.







Think of 10 other activities you do during a 24-hour period and place them into the sorting table.

MORNING	AFETRNOON	EARLY EVENING	LATE EVENING – EARLY MORNING
6:00AM - 12:00PM	12:00PM – 4:00PM	4:00PM - 10:00PM	10:00PM – 6:00AM